Technical sheet:

MT 1840 HA





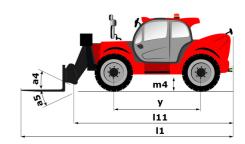
	мт 1840 на Created on May 4, 2024 at 2:56:28 AM
Capacities	Metric
Max. capacity	4000 kg
Max. lifting height	17.55 m
Max. outreach	13.08 m
Breakout force with bucket	8390 daN
Neight and dimensions	0000 duli
Overall length to carriage	l11 6.15 m
ength to face of forks	12 6.27 m
Overall width	b1 2.36 m
Overall height	h17 2.45 m
Vheelbase	
Ground clearance	y 3.07 m m4 0.37 m
Overall cab width	b4 0.89 m
ilt-up angle	a4 12°
ill-down angle	a5 114 °
external turning radius (over tyres)	Wa1 3.94 m
Inladen weight (with forks)	12680 kg
Overall weight	12680 kg
ïres type	Pneumatic
Standard tires	Alliance 400/80 - 24 - 162A8
orks length / width / section	I / e / s 1200 mm x 125 mm / 50 mm
Performances	
ifting	14 s
owering	14 s
xtension	19 s
etraction	15 s
coop	5 s
Dump	5 s
ingine	
Engine brand	Deutz
Engine norm	Stage V
ingine model	TCD 3.6
lumber of cylinders / Capacity of cylinders	4 - 3621 cm ³
C. Engine power rating - Power	100 Hp / 75 kW
Max. torque / Engine rotation	410 Nm @ 1600 rpm
Drawbar pull (Laden)	7350 daN
ransmission	7000 dui1
ransmission type	Hydrostatic
• •	3/3
lumber of gears (forward / reverse)	
fax. travel speed	24.90 km/h
Parking brake	Automatic negative parking brake
ervice brake	Oil-immersed multi-discs on front & rear axles
lydraulics	
lydraulic pump type	Gear pump
lydraulic flow / Pressure	167 l/min-250 bar
ank capacities	
ingine oil	101
lydraulic oil	135
uel tank	140
EF tank capacity	22.60
oise and vibration	
loise at driving position (LpA)	79 dB
oise to environment (LwA)	106 dB
ibration on hands/arms	< 2.50 m/s²
liscellaneous	
teering wheels (front / rear)	2/2
Drive wheels (front / rear)	2/2
afety cab homologation	ROPS - FOPS level 2 cab
controls	JSM
JUHUUIS	
Additional information	Data indicated with basket basket, except ma: capacity, lifting height and offset.

Data indicated with basket basket, except max. capacity, lifting height and offset.

MT 1840 HA - Dimensional drawing

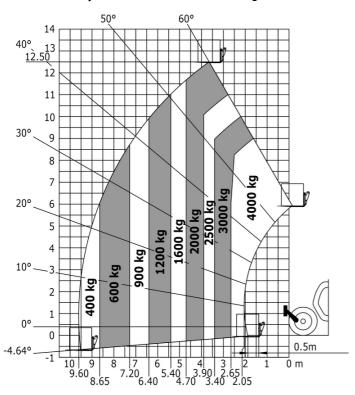




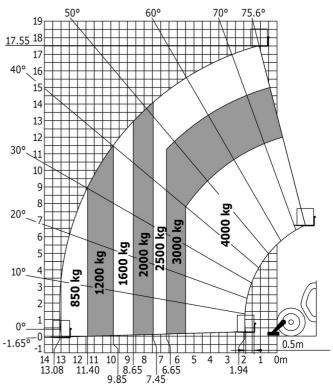


MT 1840 HA - Load chart

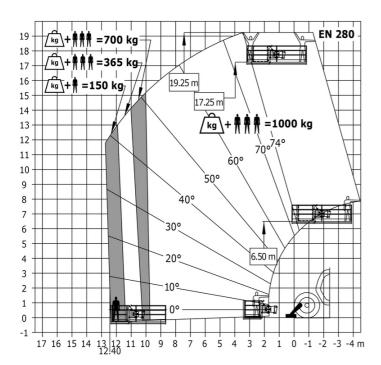
Machine on tyres with forks - with levelling device Metric



Machine on lowered stabilisers with forks Metric



Machine on stabilisers with Man basket Metric







Head Office

B.P. 249 - 430 rue de l'Aubinière 44150 Ancenis Cedex - France Tel: +33 (0)2 40 09 10 11 - Fax: +33 (0)2 40 09 10 97 www.manitou.com



This publication provides a description of the configuration versions and options for Manitou products, which may differ for equipment. The equipment presented in this brochure may be part of a series, as an option, or it may not be available, depending on the versions. Manitou reserves the right, at any time and without notice, to amend the specifications described and represented. The specifications provided do not bind the manufacturer. For more details, please contact your Manitou agent. This is not a contractually binding document. The presentation of the products is not contractually binding. List of specifications non-exhaustive. The logos as well as the visual identity of the company are owned by Manitou and cannot be used without authorisation. All rights reserved. The photos and diagrams contained in this brochure are only provided for consultation and information purposes.

MANITOU BF SA - Limited company with board of directors - Share capital: 39,668,399 euros - 857 802 508 RCS Nantes